

INEOS OXIDE Packed goods FCA Policy

Revision 2023-05-10

0 CONTENTS

0	CONTENTS 2	
1	INTRODUCTION	4
2	GENERAL REQUIREMENTS	4
2.1	Safety	4
2.2	Transfer of ownership and VAT	
2.3	Failure to comply	
2.4	Complaints	
2.5	Packaging materials technical details	
	2.5.1 Bags 5	
	2.5.2 Drums	5
	2.5.3 IBC's 6	
3	SITE REQUIREMENTS – INEOS OXIDE LAVERA	7
3.1	Loading address	7
3.2	Terminal contact details	
3.3	Loading hours	7
3.4	Bookings	
3.5	Arrival and gate procedure	
3.6	General requirements	
4	SITE REQUIREMENTS – INEOS OXIDE ZWIJNDRECHT	
4.1	Loading address	8
4.2	Terminal contact details	8
4.3	Loading hours	8
4.4	Bookings	8
4.5	Arrival and gate procedure	8
4.6	General requirements	8
5	SITE REQUIREMENTS – KTN INEOS SITE	9
5.1	Loading address	
5.2	Terminal contact details	
5.3	Loading hours	
5.4	Bookings	
5.5	Arrival and gate procedure	
5.6	General requirements	
6	EXT. DEPOT REQUIREMENTS – KTN VITSHOEKSTRAAT	
6.1	Loading address	
6.2	Terminal contact details	
6.3	Loading hours	
6.4	Bookings	
6.5	Arrival and gate procedure	
6.6	General requirements	
7	EXT. DEPOT REQUIREMENTS – RIGANATIE BEVEREN	
7.1	Loading address	
7.2	Terminal contact details	
7.3	Loading hours	
7.4	Bookings	
7.5	Arrival and gate procedure	
7.6	General requirements	
8	EXT. DEPOT REQUIREMENTS – VAN MOER BRASIL ZWI	
8.1	Loading address	12

8.2	Terminal contact details	12
8.3	Loading hours	12
8.4	Bookings	12
8.5	Arrival and gate procedure	12
8.6	General requirements	12
9	EXT. DEPOT REQUIREMENTS – ADPO BEVEREN	13
9.1	Loading address	13
9.2	Terminal contact details	13
9.3	Loading hours	13
9.4	Bookings	13
9.5	Arrival and gate procedure	13
9.6	General requirements	13
10	EXT. DEPOT REQUIREMENTS – COGEX FOS SUR MER	14
10.1	Loading address	14
10.2	Terminal contact details	14
10.3	Loading hours	14
10.4	Bookings	14
10.5	Arrival and gate procedure	14
10.6	General requirements	14
11	DOCUMENT CONTROL	15
12	ANNEX 16	
12.1	Transwide Spot Booking Page	16

1 INTRODUCTION

This document, the <u>INEOS Oxide packed goods FCA policy</u>, lists the INEOS Oxide requirements and instructions for customers collecting purchased packed chemical products. It covers the practical, technical, administrative and quality related aspects of loading.

The <u>INEOS Oxide haulier SHE policy</u> is an adjacent standalone document that outlines the specific safety, health and environmental requirements and instructions for site access and loading. Collection of goods requires acceptance and compliance with the <u>INEOS Oxide packed goods FCA policy</u> and the <u>INEOS Oxide haulier SHE policy</u>.

In all circumstances, applicable national or international regulations take precedence over this specification and the delivery instructions.

2 GENERAL REQUIREMENTS

2.1 Safety

The <u>INEOS Oxide haulier SHE policy</u> must be distributed to and respected by the service provider and driver entering the INEOS Oxide site external depot. All parties involved in the contracting chain (customer, haulier, subcontracted haulier) are obliged to actively assure the policy is well received, understood and respected.

The customer must provide the haulier and driver with all information and documentation required for safe and efficient order execution.

The haulier and driver must ensure the equipment is properly labeled upfront departure.

2.2 Transfer of ownership and VAT

Ownership, responsibility and risk associated with the product and its carriage shall transfer from the seller to the buyer as soon as it is on (or in) the customer's vehicle.

Unless otherwise approved by INEOS Oxide, all FCA shipments for intracommunity shipments will be invoiced with VAT. A credit note can be issued after receipt of proof of destination.

2.3 Failure to comply

Failure to adhere to this policy, the INEOS Oxide haulier SHE policy, site safety protocols, site loading procedures, regulations or common industry safety standards will result in the driver and vehicle being refused or asked to leave the site.

Gross or repeated breach of regulations or standards may result in drivers and/or haulier being banned from entering the site(s) on future occasions.

INEOS is not liable or accountable for resulting costs or demurrages.

2.4 Complaints

INEOS Oxide does not accept demurrage claims for small operational delays. Only for excessive delays compensation can be considered provided this is proven to be the direct result of an error made by INEOS Oxide. Late arrivals will never be considered for demurrage compensation. Booking changes or cancellations by INEOS up to 16:00 on the working day before loading will never be considered for demurrage or compensation.

The weight on the INEOS Oxide weight ticket is considered binding. INEOS Oxide will not accept any claims for weight differences unless a clear error of INEOS Oxide can be proven and/or the driver made a remark on the CMR at the time of loading.

2.5 Packaging materials technical details

2.5.1 Bags

Content:

- ST-grades and PH-grades: 40 bags on 1 pallet
- Exceptions: 20 bags on 1 pallet for PEG1500 and PEG 2000, both ST and PH grades + PEG8000PH

Pallets:

25 kg bags are put on a CP7 pallet. (1300 x 1100 x 156 mm)
 Big Bags are put on CP3 pallets. (1140x 1140 x 138 mm)
 Exception: PEG8000IF is put on CP9 pallets. (1140 x 1140 x 156mm)

Weights:

• 1 pallet = +/- 20 kg

Export:

- For PEG 1500-2000: Only in 20 or 40 ft containers 2 pallets are loaded on top of each other.
- As from PEG 3350: no pallets can be piled.

2.5.2 Drums

Content:

• 4 drums on 1 pallet

Pallets:

• Drums are put on CP9 pallets

Weight:

1 empty drum = 17 kg (except ENB and VNB drums = 18 kg)

All drums will be strapped or wrapped.

2.5.3 <u>IBC's</u>

Weight

Ex Zwijndrecht:

1 empty IBC wooden foot = +/- 64,5 kg
 1 empty IBC plastic foot = +/- 59,5 kg

Ex Lavera:

• 1 empty IBC = +/- 60 kg ex Lavera

Measurements

• 1,0 meter x 1,2 meter x 1,18 m high

3 SITE REQUIREMENTS – INEOS OXIDE LAVERA

3.1 Loading address

Ineos Chemicals Lavera SAS Service expédition G4 Avenue d'auguette 13117 LAVERA, France

3.2 Terminal contact details

3.3 Loading hours

8h00 ⇔ 14h30 on working days for loadings

3.4 Bookings

A slot must be booked at least 24h prior to loading. Loading slots can be booked per phone:

Tel: +33 (0) 442 358 262 (Christophe Bombardier)

Haulier details and compliance with the INEOS Oxide SHE policy must be provided and confirmed during booking.

For orders collected with a destination outside the EU, the haulier must contact the INEOS CSR in order to agree on the process for creation of the customs documents.

3.5 Arrival and gate procedure

The driver is required to register at the gate in a window between 15 minutes before and 15 minutes after the start of the loading slot. Drivers can be refused if this timing is not respected.

The driver will be asked confirm his identity (= ID or passport) and the INEOS Oxide order reference number.

The driver will be asked if the product related Lavera safety protocol was received. If positive the driver will have the show the signed protocol template. If negative the driver will be offered a paper copy of the protocol. The protocol must read carefully and respected at all times.

** As of 2024, a new tool will be implemented to guide drivers into the site. Using their own smartphone, drivers will have to scan a QR code upon their arrival at the main gate. Depending on the product, the QR code will connect the driver to a map with GPS instruction to follow in order to go to the different driver reception offices on site. **

3.6 General requirements

Minimum requirements are included in the INEOS haulier SHE policy. Additional specific requirements:

- Only empty trucks not containing any partial load are accepted for loading.
- It is not possible to load combi-orders with more than 2 products.
- Fridge trucks are not accepted.
- Double trailers are forbidden.

4 SITE REQUIREMENTS – INEOS OXIDE ZWIJNDRECHT

4.1 Loading address

INEOS Oxide Zwijndrecht Scheldedijk 2070 Zwijndrecht, Belgium Haven/Port # 1019 Gate # 3 Lat. 51.248328, Long. 4.324890

4.2 Terminal contact details

8h00 \iff 15h00 Dispatch packed goods +32 3 250 98 49 oxid_be_terminal_despatching@ineos.com

4.3 Loading hours

 $8h00 \Leftrightarrow 15h00$ on Monday, Wednesday and Friday.

4.4 Bookings

A slot must be booked at latest at 14h30 on the working day prior to loading. Loading slots can be booked via https://transwide.WKTransportServices.com/spotbooking/ineosoxide More information is available in Annex 12.1: "Transwide Spot Booking Page". Loading slots can be requested per mail as an alternative through oxide.be.transwide@ineos.com.

Transwide schedules are opened 7 days in advance. Bookings are frozen the day before loading at 14h30.

Haulier details and compliance with the INEOS Oxide SHE policy must be provided and confirmed during booking.

For orders collected with a destination outside the EU, the haulier must contact the INEOS CSR in order to agree on the process for creation of the customs documents.

4.5 Arrival and gate procedure

The driver is required to register at the gate in a window between 15 minutes before and 15 minutes past the start of loading slot. Drivers can be refused if this window is not respected.

The driver must confirm his/her identity (= ID or passport), the INEOS Oxide order reference number, the name of the customer, the product(s) to be loaded, the destination country, the maximum permissible weight and the equipment /vehicle details.

The driver will be required to follow a safety introduction and pass a safety test. Instructions are provided in Dutch, English, French, German, Bulgarian, Czech, Hungarian, Polish, Romanian and Russian. Drivers will additionally be required to prove minimum knowledge of Dutch, English, German or French through a digital language test. See INEOS Oxide hauliers SHE policy for more details.

4.6 General requirements

5 SITE REQUIREMENTS – KTN INEOS SITE

5.1 Loading address

Katoen Natie at INEOS Oxide site Scheldedijk 2070 Zwijndrecht, Belgium Have/Port # 1019 Gate # 3 Lat. 51.248328, Long. 4.324890

5.2 Terminal contact details

5.3 Loading hours

8h00 ⇔ 15h00 on working days

5.4 Bookings

A slot must be booked at latest at 12h00 on the working day prior to loading. Loading slots can be booked per mail or per phone:

Mail: cytalke@external.ineos.com, brecht.degreyt@katoennatie.com,

adminlis@katoennatie.com, jill.maes@katoennatie.com,

Tel: +32 3 570 43 23

5.5 Arrival and gate procedure

The driver must confirm his/her identity (= ID or passport), the INEOS Oxide order reference number, the name of the customer, the product(s) to be loaded, the destination country, the maximum permissible weight and the equipment /vehicle details.

The driver will be required to follow a safety introduction and pass a safety test. Instructions are provided in Dutch, English, French, German, Bulgarian, Czech, Hungarian, Polish, Romanian and Russian. See INEOS Oxide hauliers SHE policy for more details.

For orders collected with a destination outside the EU, the haulier must contact the INEOS CSR in order to agree on the process for creation of the customs documents.

5.6 General requirements

6 EXT. DEPOT REQUIREMENTS – KTN VITSHOEKSTRAAT

6.1 Loading address

Katoen Natie Liquid Services NV Vitshoekstraat 7, 2070 Zwijndrecht, Belgium (entrance via Keetberglaan 11) Haven/ Port # 1055

6.2 Terminal contact details

6.3 Loading hours

8h00 ⇔ 12h00 and 12h30 ⇔ 15h00 on working days

6.4 Bookings

A slot must be booked at latest at 12h00 on the working day prior to loading. Loading slots can be booked <u>preferentially per mail</u> or per phone:

Mail: adminlis@katoennatie.com

Tel: +32 3 570 43 23 or +32 3 570 43 28

6.5 Arrival and gate procedure

The driver must confirm his/her identity (= ID or passport), the INEOS Oxide order reference number, the product(s) to be loaded, the destination country, the maximum permissible weight and the equipment /vehicle details.

For orders collected with a destination outside the EU, the haulier must contact the INEOS CSR in order to agree on the process for creation of the customs documents.

6.6 General requirements

7 EXT. DEPOT REQUIREMENTS – RIGANATIE BEVEREN

7.1 Loading address

Warehouse Saeftinghe Land van Waaslaan 127-274, 9130 Beveren, Belgium Haven/ Port # 1168

7.2 Terminal contact details

7.3 Loading hours

8h00 ⇔ 15h00 on working days

7.4 Bookings

A slot must be booked at latest at 12h00 on the working day prior to loading. Loading slots can be booked <u>preferentially per mail</u> or per phone:

Mail: adminlis@katoennatie.com

Tel: +32 3 570 43 23

7.5 Arrival and gate procedure

The driver must confirm his/her identity (= ID or passport), the INEOS Oxide order reference number, the product(s) to be loaded, the destination country, the maximum permissible weight and the equipment /vehicle details.

For orders collected with a destination outside the EU, the haulier must contact the INEOS CSR in order to agree on the process for creation of the customs documents.

7.6 General requirements

8 EXT. DEPOT REQUIREMENTS – VAN MOER BRASIL ZWI

8.1 Loading address

Van Moer Brasil Keetberglaan, 2070 Zwijndrecht, Belgium Haven/Port# 1054

8.2 Terminal contact details

8.3 Loading hours

8h00 ⇔ 15h00 on working days

8.4 Bookings

A slot must be booked at latest at 12h00 on the working day prior to loading. Loading slots can be booked <u>per mail</u>:

Mail: warehouse.filling@vanmoer.com

8.5 Arrival and gate procedure

The driver must confirm his/her identity (= ID or passport), the INEOS Oxide order reference number, the product(s) to be loaded, the destination country, the maximum permissible weight and the equipment /vehicle details.

For orders collected with a destination outside the EU, the haulier must contact the INEOS CSR in order to agree on the process for creation of the customs documents.

8.6 General requirements

 $\label{lem:minimum requirements} \mbox{ are included in the INEOS haulier SHE policy.}$

Fluorescent vest required.

9 EXT. DEPOT REQUIREMENTS – ADPO BEVEREN

9.1 Loading address

ADPO

Steenlandlaan 3, 9130 Beveren (Kallo), Belgium Haven/Port# 1111

9.2 Terminal contact details

9.3 Loading hours

7h30 ⇔ 15h30 on working days

9.4 Bookings

A slot must be booked 2 working days prior to loading. Loading slots can be booked per mail:

Mail: packed@adpo.com

9.5 Arrival and gate procedure

The driver must confirm his/her identity (= ID or passport), the INEOS Oxide order reference number, the product(s) to be loaded, the destination country, the maximum permissible weight and the equipment /vehicle details.

For orders collected with a destination outside the EU, the haulier must contact the INEOS CSR in order to agree on the process for creation of the customs documents.

9.6 General requirements

10 EXT. DEPOT REQUIREMENTS - COGEX FOS SUR MER

10.1Loading address

COGEX

Rue Nationale 568 La plaine Ronde Sud 13270 Fos sur Mer France

10.2Terminal contact details

10.3Loading hours

Loadings:

 $8h00 \Leftrightarrow 11h00$ and $13h00 \Leftrightarrow 16h00$ on working days from Monday until Thursday $8h00 \Leftrightarrow 11h00$ on working days on Friday

10.4Bookings

A slot must be booked 3 working days prior to loading. Loading slots can be booked per mail or per phone:

Mail: acabezas@cogex.fr (Antoine Cabezas)

Tel: +33 (0) 442 113 112

10.5Arrival and gate procedure

The driver must confirm his/her identity (= ID or passport), the INEOS Oxide order reference number, the name of the customer, the product(s) to be loaded, the destination country, the maximum permissible weight, and the equipment /vehicle details.

10.6General requirements

Minimum requirements are included in the INEOS haulier SHE policy.

11 DOCUMENT CONTROL

Owner: INEOS Oxide, customer service

Last update: 06/01/2025

Modifications:

• First edition by Jeroen Wesenbeek on 2023-04-13

- Van More Brasil ZWI 09/08/2023
- INEOS Oxide Lavera Arrival and registration 20/11/2023
- Packaging materials Technical details Bags 23/01/2024
- Packaging materials Technical details IBC's 05/03/2024
- General requirements complaints 02/07/2024
- INEOS Oxide Zwijndrecht Loading hours 2/12/2024
- Van More Brasil ZWI contact details & loading hours 06/01/2025

12 ANNEX

12.1Transwide Spot Booking Page

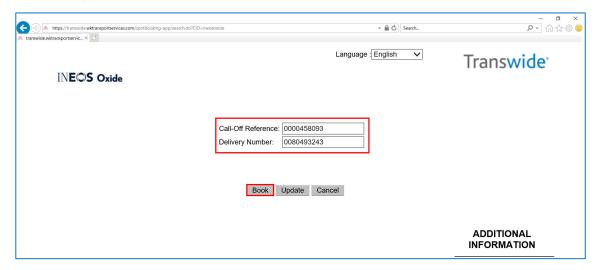
The transwide spot booking page allows you to log on to transwide without a username or password. The only information you require, are the call-off reference and delivery number. This information will be provided by the INEOS Oxide Customer Service Representative.

Should you encounter any problem, please contact the transwide support team. Transwide Belgium TEL: +32 (02 722 9933 Mail: support-europe@transwide.com

The Transwide spot booking page can be reached through the link hereunder:

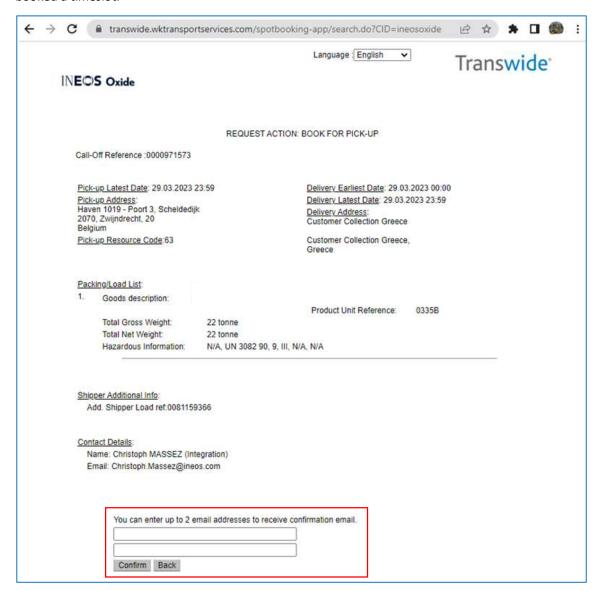
https://transwide.WKTransportServices.com/spotbooking/ineosoxide

You will need the call-off reference and delivery number as a unique combination to reach the call-off. It is important to note that both the call-off reference and delivery number consist of 10 digits as per below example.



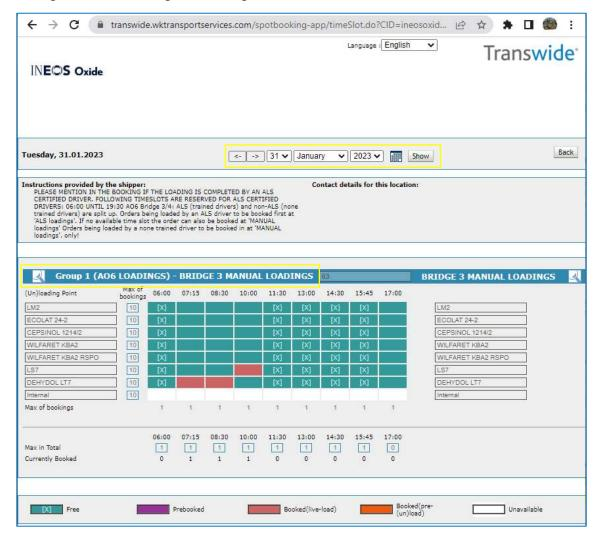
Select the "Book" (for a new booking or "Update" (for an existing booking button.

The webpage will redirect to the call-off with all relevant information about your transport order. At the bottom you can add an e-mail address. Doing so will provide a confirmation mail after you have booked a timeslot.



The "Confirm" button will lead you to the slot booking screen.

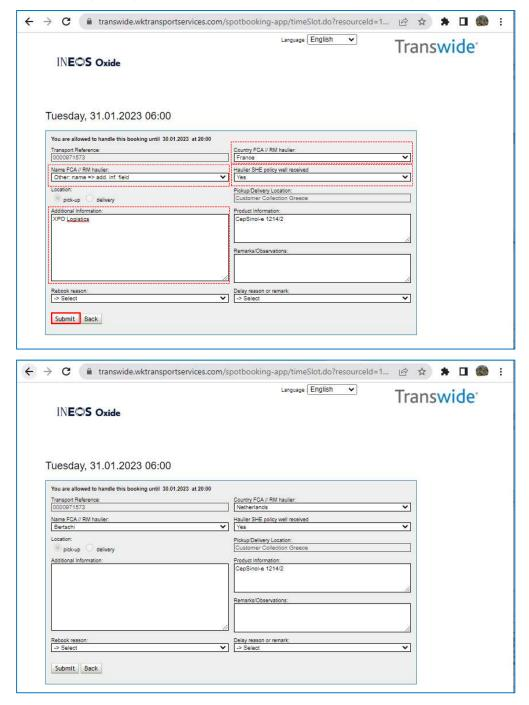
The webpage will redirect to the loading schedule. Please find the exact product reference, double check and use that line only. Available loading slots are marked with a white . The reference of the loading bridge can be found above. Note that some technical requirements relate to the bridge of loading. The date of loading can be changed above.



Choosing one of the available timeslots.

The webpage will redirect to the final overview screen. Complete the required information:

- 1. Add the haulier name. Use the pulldown list. Select "other" if the haulier is not in the list. Then use the additional field to enter haulier name.
- 2. Add the haulier country.
- 3. Confirm receipt, compliance and distribution of the INEOS haulier SHE policy to the driver.



If all information is correct, you can click the "Submit" button and your timeslot will be confirmed.